

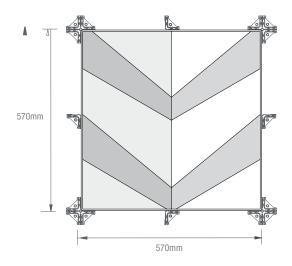
Ecoustic® Torque

An acoustic modular wall tile that provides excellent broadband sound absorption

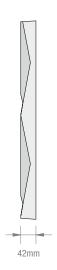


Torque Wall Tile ecoustic

Front View



Side View



PRODUCT Ecoustic® Torque Wall Tile

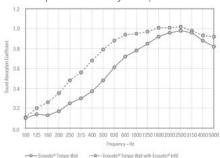
COMPOSITION 100% polyester (<23% PC + PI recycled PET)

DIMENSIONS 570mm (w) x 570mm (h) x 42mm (d)

ACOUSTIC aw 0.5 / NRC 0.6

 $\alpha w~0.75$ / NRC 0.8 (Ecoustic $\!\!\!^{\tiny{\circledR}}$ Infill increases

acoustic performance by 30%)



FIRE TEST AS/ISO 9705

Group 1

SMOGRA <100

GB8624-2012 Grade B1

APPLICATION wall + ceiling (must be glued)

ORIGIN Made in Australia

WARRANTY A 12 month warranty is provided against

manufacturing defects. Internal installation only,

outdoor use will void any warranty

Please contact your representative for CAD drawings

BENEFITS

Lightweight, Easy to Handle + Install: Position the 4-way clips using the template provided, then simply press the tile into place. The tiles can be easily moved or extended at a later stage.

Designed for the Environment













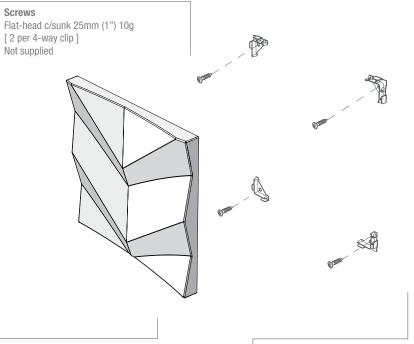


Building Rating Systems: Torque will contribute the following points for Green Star, LEED + WELL building standards.

Criteria	Green Star	LEED	WELL
Recycled Content	√	√	NA
Low VOC	√	√	√
Recycling Program	√	√	NA
EPD	√	√	NA
Declare Label	NA	√	√
Greentag Level A Certification	√	√	√
Toxic Material Reduction	NA	NA	V
Sound Reducing Surfaces	NA	NA	1

HOW TO SPECIFY		
DESIGN	Ecoustic® Torque Wall Tile	
COLOUR	Select from Ecoustic® Felt colours	
ECOUSTIC® INFILL	Optional extra - order separately	





Ecoustic® Torque Tile

100% polyester (up to 23% recycled content) 8 tiles per box in a single colour



Product may vary in colour due to the nature of the media
Please refer to website for current colour range
Variation in fibre mix and colour is an inherent feature of this product and variation from batch to batch may occur

4 way clip Clear ABS

16 + 1 spare 4-way clips are supplied with each box Single clip template is included in each box



CompleteUse a complete clip for each junction of 4 tiles



Half Break a clip in half for each straight edge 2 tile joins



QuarterBreak clip into quarters for each single tile corner

Example 2280 x 2280mm Clip Layout

