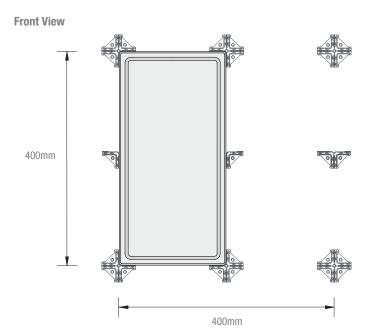


Ecoustic® Edge

An elegant acoustic modular tile designed by Adam Goodrum + Patryk Koca





Side View

30mm

PRODUCT Ecoustic® Edge Tile

COMPOSITION 100% polyester (<23% PC + PI recycled PET)

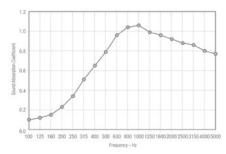
DIMENSIONS 200mm (w) x 400mm (h) x 30mm (d)

ACOUSTIC NRC 0.75 / aw 0.6 M,H / SAA 0.77*

*Tested with an Ecoustic® Infill

Excellent absorption NRC 1 (500 Hz) for critical

speech range frequencies



FIRE TEST

AS/ISO 9705 Group 1

SMOGRA <100

GB8624-2012 Grade B1
APPLICATION wall tiles

ORIGIN Designed and made in Australia

FINALIST Interiors & Sources 2019 Readers' Choice Awards
AWARDS Interior Design's Best of Year 2019 Award

WARRANTY A 12 month warranty is provided against

manufacturing defects. Internal installation only,

outdoor use will void any warranty

Please contact your representative for CAD drawings

BENEFITS

Lightweight, Easy to Handle + Install: Position the 4-way clips using the template provided, then simply press the tile into place. The tiles can be easily moved or extended at a later stage.

Designed for the Environment















Building Rating Systems: Edge will contribute the following points for Green Star, LEED + WELL building standards.


Criteria	Green Star	LEED	WELL
Recycled Content	√	√	NA
Low VOC	√	√	√
Recycling Program	√	√	NA
EPD	√	√	NA
Declare Label	NA	√	√
Greentag Level A Certification	√	√	√
Toxic Material Reduction	NA	NA	√
Sound Reducing Surfaces	NA	NA	√

HOW TO SPECIFY	
DESIGN	Ecoustic® Edge Tile
COLOUR	Select from Ecoustic® Felt colours
ECOUSTIC® INFILL	Optional extra - order separately



Screws

Flat-head c/sunk 25mm 10g [2 per 4-way clip] Not supplied



Ecoustic® Edge Tile

100% polyester (up to 23% recycled content) 16 tiles per box in a single colour



Product may vary in colour due to the nature of the media
Please refer to website for current colour range
Variation in fibre mix and colour is an inherent feature of this product and variation from batch to batch may occur

4 way clip

Clear ABS

16 + 1 spare 4-way clips are supplied with each box Single clip template is included in each box



Complete

Use a complete clip for each junction of 4 tiles



Half

Break a clip in half for each straight edge 2 tile joins



Quarter

Break clip into quarters for each single tile corner

Example 1600mm x 1600mm Clip Layout

